## **Nerima City Resource Recovery Center**



As a base for the Nerima City Resource Recovery Project, recyclables from the home (old clothes/fabric, used cooking oil, pots and pans, kettles, dry-cell batteries, small rechargeable batteries, paper cartons, printer ink cartridges, and small appliances), as well as large-sized waste can be brought to the center. In addition, furniture that can be reused is repaired and cleaned, and is then exhibited and sold at the Toyotama, Sekimachi, and Kasugacho Recycle Centers. In October, projects for recycling metal and refining used cooking oil have also been started.

At our center, we have incorporated wind and solar power generation, roof and wall greening, and rainwater usage in order to reduce our impact on the environment.





Wind power generation



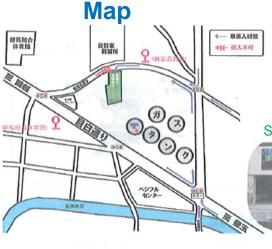






Roof greening Rainwater usage

Facility tours



Address

1-2-20 Yahara, Nerima-ku, Tokyo 177-0032 TEL: 03-3995-6711 FAX: 03-3995-6733 http://nerima-shigen.jp

Stockyard building

11.58 85LT

NO 100

Area for consultation documents

Exhibit space

**Public transportation access** 

#### Seibu Ikebukuro Line

- 18-minute walk from north exit of Nerima Takanodai Station
- From the north exit of Nerima Staion, take the Seibu Bus bound for Narimasu-cho. 4-minute walk from the Nerima Sogo Taiikukan stop.
- From the north exit of Oizuki-gakuen, take the Toei Bus bound for Shin-egota.
- 1-minute walk from the Shinshu Kaikan Mae stop.

#### [Tobu Tojo Line/subway]

- From Narimasu Station, take the Seibu Bus bound for Nerima Station.
  - 1-minute walk from the Shinshu Kaikan Mae stop

# **Resource Recovery Center Operations**



#### Carry-in of large-sized waste

An application must be made in advance to bring in large-sized waste (fee charged) One who gets the "carry-in" option after applying for large-sized waste disposal can bring it into the Resource Recovery Center on the designated date and time.



Purchasing large-sized waste processing tickets



Application: Large-sized waste reception center (Carry-in date and fee will be communicated) TEL: 03-5296-7000 (Operator hours: Mon-Sat, 8 a.m. - 7 p.m.) http://sodai.tokyokankyo.or.jp/ (Online applications available 24 hours) \*Excluding year-end and new year holidays.





¥200 ticket

¥300 ticket



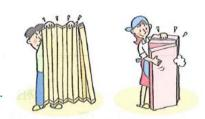
Tickets can be purchased at shops, convenience stores, and supermarkets with this sign displayed.

Compare Carry-in hours 9-11 a.m. and 2-4 p.m. Items transported by residents Verification of driver's license or health insurance card Allowable vehicles Privately-owned or rented vehicle of 2 tons or less. Allowable volume

10 items per visit, up to 3 times/year

\*Limited to items from homes within the city.

Compared to having it picked up, fees are about 30%-50% less.



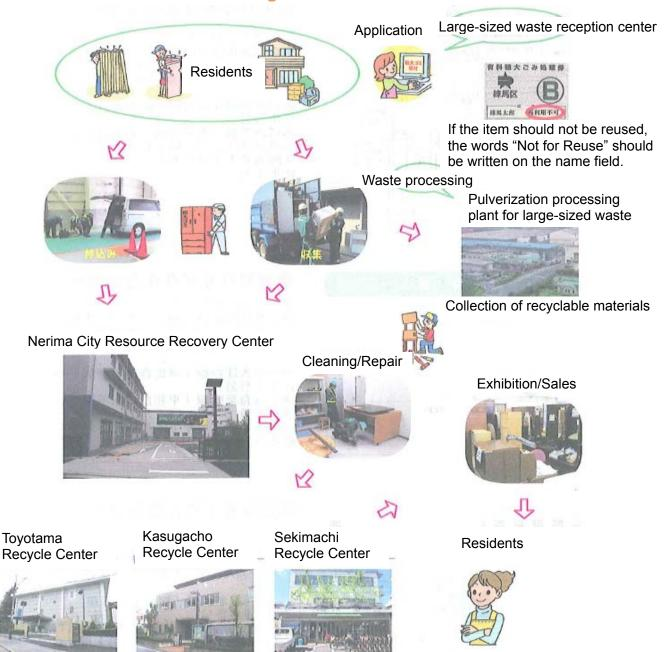
## Fees for large-sized waste collection

	Electrical, natural gas,	Furniture/Bedding	Other
	kerosene devices		
One ¥300	tabletop propane burner,	chair (excluding sofas),	bundled boards (excluding
B ticket	electric fan, small	kotatsu tabletop, futon,	iron beams), golf
	cooking appliance	mattress (excluding bed	equipment, skis, clothing
	(hotplates, etc.),	mattresses), carpet	storage box, construction
	microwave oven, video	(one-tatami mat size or less),	fittings (excluding
	cassette deck, stereo	heated carpet (one-tatami	aluminum window frames,
	(under 80 cm wide),	mat size or less), dressers	glass doors), baby goods
	speaker (under 50 cm	and cabinets (W + H = 135	(excluding cribs), pipes,
	around per one), printer	cm or less)	mirror (full-length), tatami
	(height of 20 cm or less),		mat (lightweight,
	space heater (under 50		urethane), bicycle (smaller
	cm around)		than 16-inch)
Two ¥600	space heater (50 cm	sofa (one-seater), crib	knitting machine,
B tickets	around or more), sewing	(excluding mattress), carpet	aluminum window frame,
	machine (tabletop),	(one-tatami mat size or	glass door, swing set,
	speaker (50 cm around	more), heated carpet	slide, trolley, tatami mat
	or more per one), printer	(one-tatami mat size or	(half of one mat), bicycle
	(height of between 20-	more), dressers and cabinets	(16-inch and larger),
	30 cm)	(W + H = between 135- 180	clothes-drying frame (one
		cm)	frame)
Two ¥900	printer (height of 30 cm	single bed frame (excluding	bathtub, tatami mat (one
B tickets	or more), bathtub water	bed mat), bed mat, desk	mat)
	heater	(excluding those with drawers	
		on both sides), dressers and	
		cabinets (W + H = between	
		180-270 cm)	
Two ¥1,600	Stereo (excluding one	sofa (2-seater or larger),	organ
A tickets or	with under 80 cm wide),	double bed frame (excluding	
four B	sewing machine (other	bed mat), dressers and	
tickets	than tabletop type)	cabinets(W + H = between	
		270-360 cm)	
Two ¥2,200		desk with drawers on both	
	_	sides, dressers and cabinets	_
A tickets or		,	

¥300	$\rightarrow$	¥200	¥600	$\rightarrow$	¥300
¥900	$\rightarrow$	¥500	¥1,600	$\rightarrow$	¥800
¥2,200	$\rightarrow$	¥1,100			

### **Reusing large-sized waste**

Reusable furniture collected from large-sized waste is repaired and cleaned, and then put up for sale at the recycle centers.

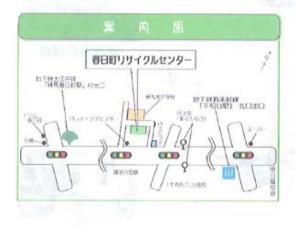


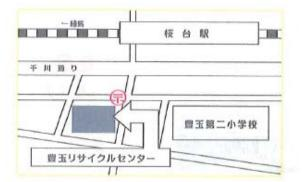
#### Flow of large-sized waste reuse

### **Recycle Centers**

At the Nerima City Resource Recovery Center, reusable items collected from large-sized waste are repaired and cleaned to be sold at these recycling centers.







Sekicho Recycle Center 1-7-14 Sekicho-kita, Nerima-ku, Tokyo 177-0051 TEL: 03-3594-5351 FAX: 03-3594-5389

5-minute walk from Musashiseki Station on the Seibu Shinjuku line.

From the south exit of Oizumi-gakuen on the Seibu Ikebukuro Line, take the Seibu Bus bound for Kichijoji Staion. 1-minute walk from the Sekicho-kita 1-chome stop.

Kasugacho Recycle Center 2-14-16 Kasugacho, Nerima-ku, Tokyo 179-0074 TEL: 03-3926-2501 FAX: 03-3926-2505

15-minute walk from Nerima Kasugacho Station on the Oedo subway line.

8-minute walk from Heiwadai Station on the Yurakucho subway line.

3-minute walk from the Higashichu Iriguchi stop on the Kokusai Kogyo Bus.

Toyotama Recycle Center 2-22-15 Toyotamakami, Nerima-ku, Tokyo 176-0011 TEL: 03-5999-3196 FAX: 03-5999-2888

5-minute walk from Sakuradai Station on the Seibu Ikebukuro Line.

10-minute walk from Nerima Station on the Seibu Ikebukuro Line and Oedo subway line.