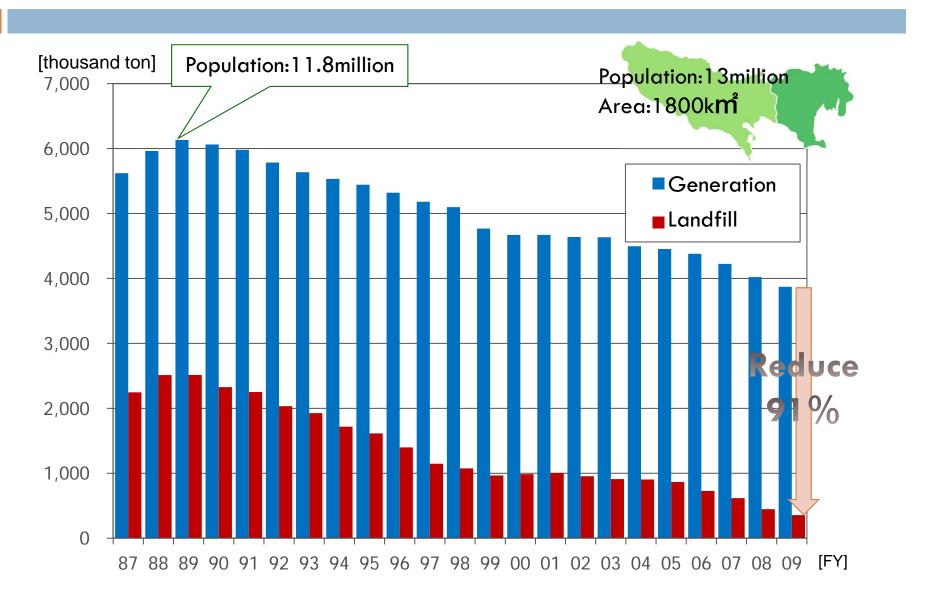
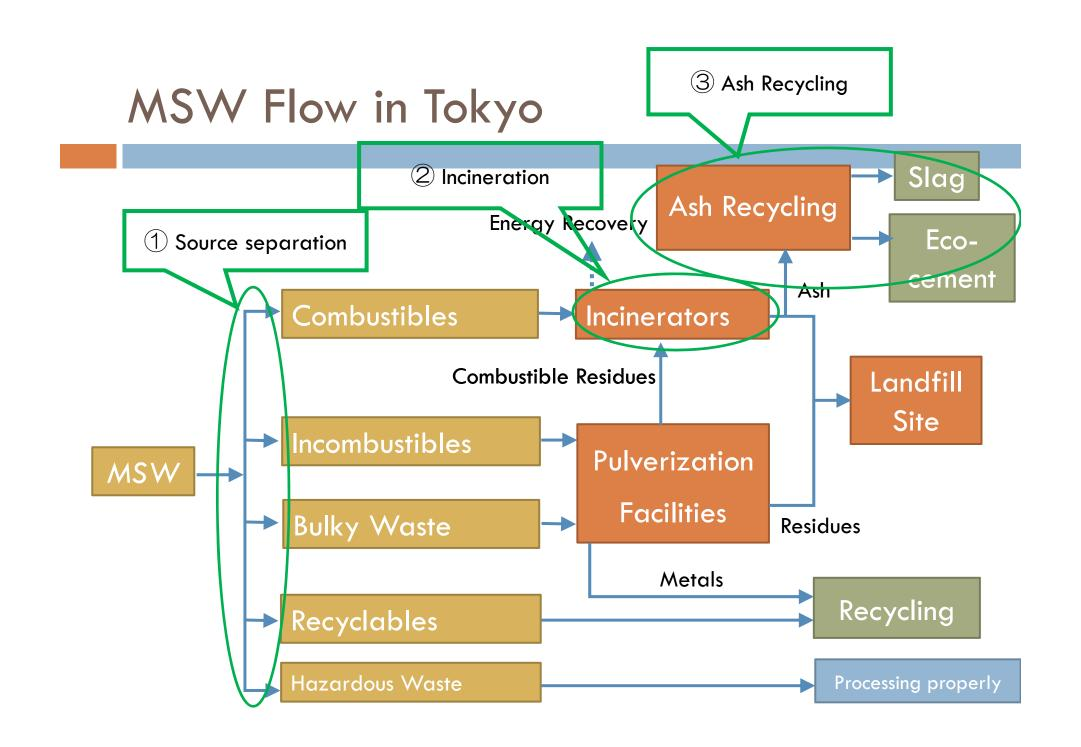


Amount of MSW in Tokyo







1) Source Separation







Combustible Waste

- Food waste
- Wood
- Textile



Incombustibles

- Pottery
- Glass
- Metals



Bulky Waste

- Furnitures
- Bicycle



Recyclables

- Used paper
- Bottles & Cans
- PET bottles

2 Incineration



Source: Clean Association of TOKYO23

Shibuya incineration plant

next to Shibuya Station(2.1 million passengers/day)

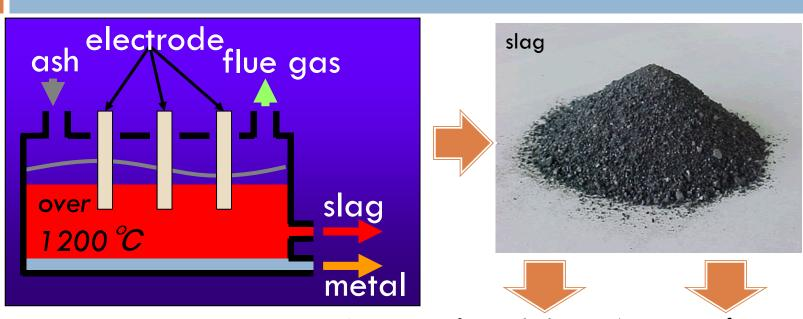
Toshima incineration plant

next to Ikebukuro Station(2.7 million passengers/day)



Source: Clean Association of TOKYO23

3 Ash Recycling: Slag



Aggregate for asphalt



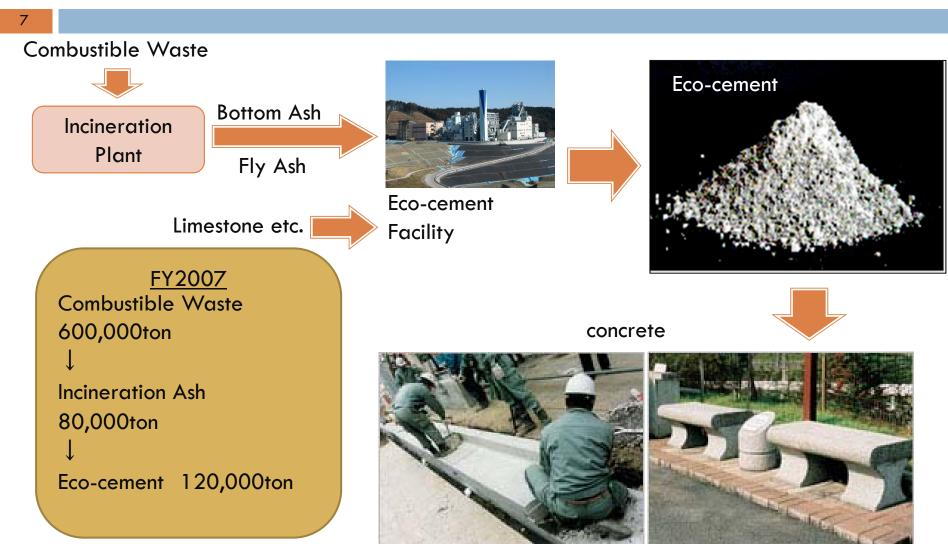
Asphalt pavement





Concrete products

3 Ash Recycling: Eco-cement



Tokyo Tama Regional Association for Waste Management and Resource Recycling

Strategy for the Sustainable Use of Resources

Existing resource use

Integrated strategy for the cyclical use of resources

Sustainable resource use

Reducing that waste disposal Reducing CHO entissions

compared with 2007 levels

Reducing the extraction of natural resources

-Cyclical use of metals



Recycling small size e-waste



Development of Urban Mining

Establishment of E-waste Recycling System



Collection

Disposal




BOX Collection





Picking up from waste

Recycling



Cyclical Use of Metals

- •Reducing the extraction of natural resources
- Prevention harmful effects caused by inadequate recycling in Asian countries











