Tokyo Metropolitan Government Waste Landfill Site

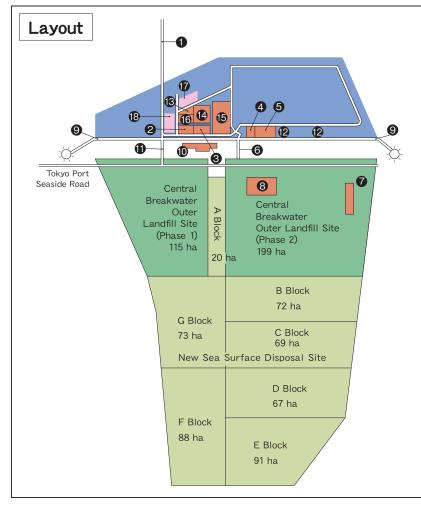
Central Breakwater Outer Landfill Site • New Sea Surface Disposal Site



Photographed on February 26, 2014



Tokyo Metropolitan Government Bureau of Environment



Tokyo Metropolitan Government

- 1 Undersea Tunnel Passage No. 2
- (2) Bureau of Environment, Central Breakwater Landfill Joint Office
- $(\ensuremath{\underline{3}})$ Wastewater Treatment Plant No. 1
- (4) Landfill-Gas Utilization Facility
- (5) Wastewater Treatment Plant No. 3
- (6) Nakashio-bashi Bridge(7) Facility to Wash Off Soil

- 8 Buffer Reservoir
- (9) Central Breakwater
- Wharf (marine transport unloading facility)
- 1 Chubo-Ohashi Bridge
- Tokyo Bayside Wind Power Plant (Tokyo Kazaguruma)

Central Break	water Inner Landfill Site
Area	Approx. 195 ha
Landfill area (was	te) Approx. 78 ha
Landfill volume	Approx. 12.3 million tonnes

Central Breakwater Out	er Landfill Site				
Phase 1 (dredged soil, soil sites)	from construction				
Landfill area	Approx. 115 ha				
Phase 2 (waste)					
Landfill area	Approx. 199 ha				

New Sea Surface	e Disposal Site
Area (A-G)	Approx. 480 ha
Landfill Capacity (A-G)	Approx. 120 million m^3
Area (A-E)	Approx. 319 ha

Landfill Capacity (A-E) Approx. 45.8 million m³

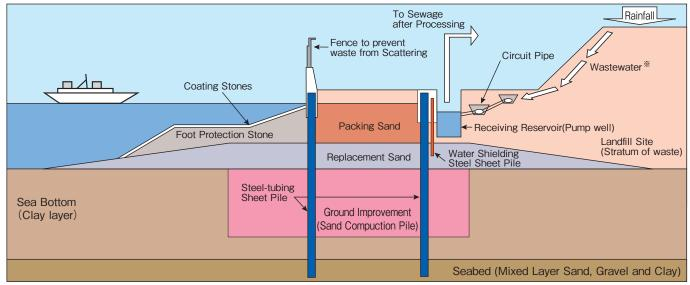
Super Eco Town Related Facilities

17 PCB Waste Treatment Plant

(Operating from November 2005) (18) Pyrolysis and Gasification Power Generation Plant (Operating from August 2006)

Clean Association of TOKYO23

- 13 Pulverized Waste Processing Facility
- Pulverization Processing Plant for Large-Size Waste
- (5) Chubo Incombustible Waste Processing Center
- (6) Chubo Ash Melting Facility
- Double Steel-tubing Sheet Pile (Outer Landfill Site)



*Wastewater is rainwater that seeped through the stratum of waste to become polluted water.

Collection • Transport

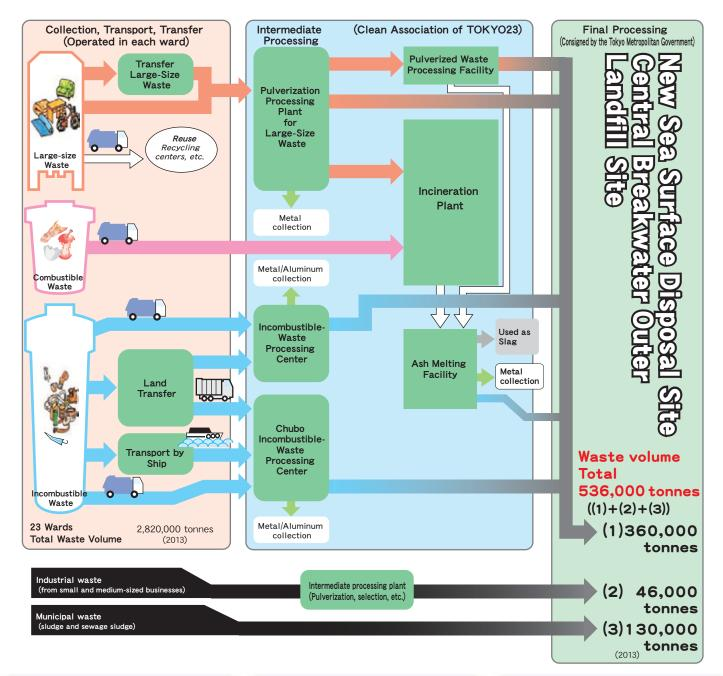


Intermediate Processing

(23 Wards of Tokyo) Waste is collected and transported from each district. (Clean Association of TOKYO23)

To prolong the use of landfill sites, waste undergoes intermediate processing before being used as landfill.

The annual volume of Tokyo's waste has significantly increased since 1985, primarily due to changes in lifestyle and the social system of mass consumption and mass production. In 1989, the waste volume was at a record high of 4,900,000 tonnes. In the following years, the volume decreased, totaling 2,820,000 tonnes in 2013.





Garbage Collection



Incineration Plant (Photo: Clean Association of TOKYO23)

Pulverization Processing Plant for Large-Size Waste

Landfill

After intermediate processing, the waste is carried and dumped at specified locations by trucks.

The waste is then laid down by bulldozers efficiently and safely.

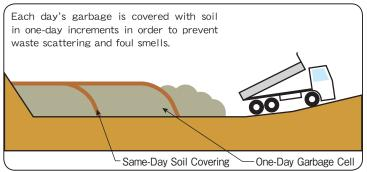
Covering

When the waste reaches a certain thickness or when road construction is necessary, soil is applied to cover the waste. Also, when the landfill is complete, a final cover of soil is applied.

Landfill Operation

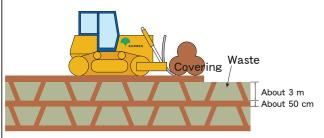


Cell Method



Sandwich Method

Landfill area covered with soil before laying down additional waste.



- The Sandwich Method has the following merits.
- (1) Prevents waste from scattering
- (2) Prevents the spread of offensive odors
- (3) Prevents vermin (prevents incubation of insect eggs)
- (4) Prevents waste from burning (cuts off the air)

Gas Drainage



Landfill waste generates methane gas. To prevent fires from occurring, pipes are driven into the landfill to drain the gas.





Landfill Site Covered with Soil



Patrolling the Site



In addition to managing landfill operations, workers patrol the site for dangerous materials and to supervise insect pest control operations. They also handle any other safety-related tasks.

Gas Well and Gas Gathering Lines



The gases that are emitted from the landfill site are collected, stored, and burned in gas turbines to produce electric power.

Wastewater Treatment

Receiving Reservoir (Pump well)

Buffer Reservoir

Wastewater Treatment Plant



The wastewater of the landfill site is collected into a receiving reservoir located at the side of the peripheral road.



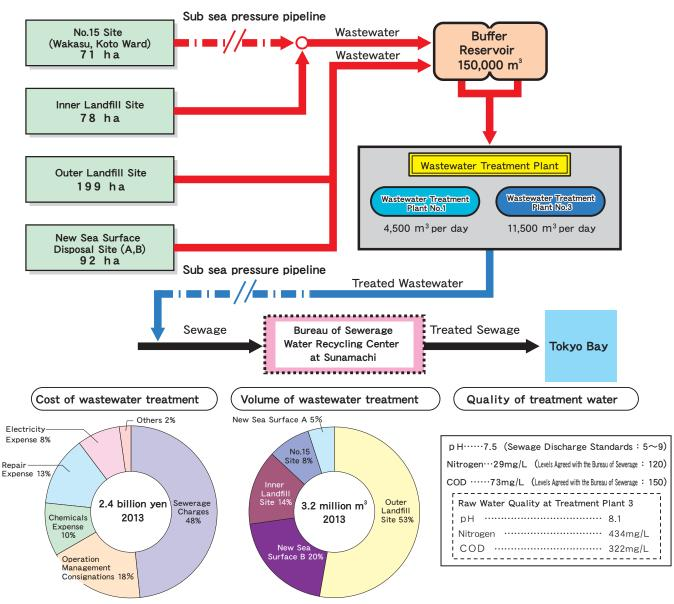
After the wastewater quality is adjusted in the buffer reservoir, the water is sent to the wastewater treatment plant.



Using various methods, the wastewater from the landfill undergoes purification at the treatment plant.

Wastewater Treatment Flow

The final disposal management facility of the landfill site is cut off from the sea. If left on its own, the water from rainfall that gathers here would overflow. However, since the rainwater seeps through a stratum of waste to become polluted water, it is not flushed out to sea. Instead, following purification at the waste-water treatment plant, the water is released into the sewage system.



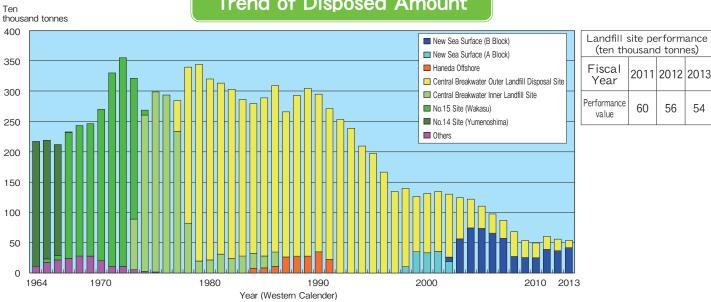
Landfill Site Transition



(Approx. 1994) Garbage and incombustible waste are used as landfill



(At Present) After intermediate processing, waste is landfilled at the New Sea Surface Disposal Site.



Trend of Disposed Amount

Energy Effective Utilization

At the Central Breakwater Inner and Outer Landfill Sites, electricity is generated using gas and natural sunlight.



Landfill-Gas Utilization Facility (Micro gas turbine) Power generation capacity (Maximum) 275 kW

Gas used	Approx. 1.6 million m ³ N per year				
Composition of Gas	Methane	Approx. 55 %			
	Carbone dioxide	Approx. 25 %			
	Nitrogen	Approx. 15 %			
	Oxygen	1 % or less			
Gas calorific value Approx. 18 MJ/m ³ (Approx. 4,300 kcal/m ³)					
(2005 project granted by NEDO)					



Photovoltaic Generation System Power generation capacity 20 kW Solar array panel $4.0 \text{ m} \times 18.2 \text{ m} \times 2 \text{ sets}$ Module 178.6 W/module×112 modules Quality Polycrystalline silicon (2007 Ministry of the Environment granted project)



Environment Learning

Social studies field trip of elementary school students

The number of visitors in 2013 was approx. 38,000 Elementary and Junior high school students totaled approx. 33,000

Waste Disposal by Landfill Plan

Having revised its "Waste Disposal by Landfill Plan" in February of 2012, the Tokyo Metropolitan Government is actively working to prepare waste disposal facilities.

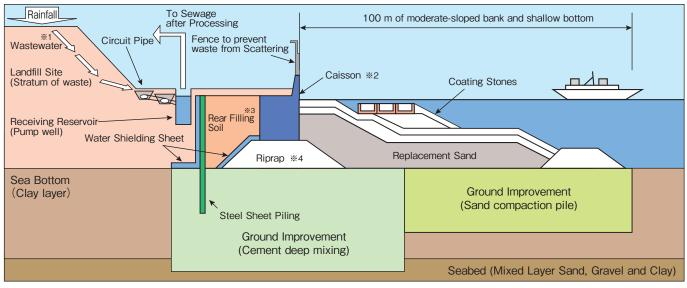
The revised plan includes an 18 % reduction in the volume of waste disposal by landfill compared with the previous plan.

The volume of waste that is disposed of by landfill is expected to continue to change in response to shifting socioeconomic conditions and advances in waste treatment and recycling technologies. As a result, this "Waste Disposal by Landfill Plan" is being reviewed approximately every five years.

Waste Acceptance Policy by Type of Waste

	Type of Waste	Acceptance Policy			
	General Waste	 General waste produced by households, etc. within the 23 wards of Tokyo. All waste is accepted provided that it undergoes intermediate treatment, while efforts are also undertaken to reduce waste volume and maximize the reuse and recycling of resources. 			
Waste Type	Industrial Waste	 Industrial waste produced by small and medium-sized businesses within Metropolitan Tokyo. Waste that has already undergone intermediate treatment is accepted up to a fixed volume. 			
	Waste from Public Facilities	 Waste produced from waterworks and sewage facilities within Metropolitan Tokyo. Waste is accepted provided that it undergoes intermediate processing. 			
Earth and San	Dredged Soil	 Dredged soil is produced from streams and rivers within Metropolitan Tokyo and Tokyo ports. Dredged soil that cannot be used for the upkeep of rivers, canals or harbors is accepted. 			
Sand Type	Soil Produced in Construction Work, etc.	\cdot This soil is used for the upkeep of the landfill site and as soil covering for waste.			

Caisson Type Outer Shore Protection (New Sea Surface Disposal Site)



%1 Wastewater is rainwater that seeped through the stratum of waste to become polluted water.

%3 Rear Filling Soil: Earth and sand that is placed behind the caisson revetment.

%2 Caisson: A concrete or steel box that is filled with sand, slag, etc. ×4 Riprap: Rock that is used to support the caisson revetment.

Geographical Locations of Landfill Sites



Materials : Tokyo Metropolitan Bureau of Port and Harbor(2014Edition) ©Tokyo Metropolitan Government

Changes of Disposal Si		'65 ▼	'75 ▼	'80 ▼	'85 ▼	'90 ▼	'95 ▼	2000 •	(Fiscal	vear) Area
1 No.8 Site (Shiomi, Koto Ward)	'27	'62			Lai	ndfill arr	iount 3.7	1 million	tonnes	364,000m ²
2 No.14 Site (Yumenoshima, Koto Ward)	~	57 '66			Land	dfill amo	unt 10.3	4 million	tonnes	450,000m ²
3 No.15 Site (Wakasu, Koto Ward)		'65	'74		Land	dfill amo	unt 18.4	4 million	tonnes	712,000m ²
4 Central Breakwater Inner Landfill Site			'73		'86 La	undfill ar	nount 12	.3 millior	n tonnes	780,000m ²
5 Central Breakwater Outer Landfill Site (Phase 2)	Landfill amount (As of the end	54.5 million 1 of 2013 fisc	tonnes al year)	77						1,990,000m ²
6 Haneda Offshore Landfill Site (Haneda Airport, Ota Ward)	Landfill am	ount 1.68	thousar	nds tonne	es '84	'91				124,000m ²
7 New Sea Surface Disposal Site			L	andfill a.			on tonne 3 fiscal yea			3,190,000m ²

Current town names are shown in ($% \left({{{\bf{x}}_{{\rm{s}}}} \right)$).

Landfill Site Management Office, Bureau of Environment, Tokyo Metropolitan Government

Chisaki, 3-chome, Aomi Koto-ku, Tokyo 135-0064 Phone: 03-5531-3701 Fax: 03-5531-3715 http://www.kankyo.metro.tokyo.jp/resource/landfill/

平成 26年度
登録第4号
平成27年3月

